# E ects of Trends in Chinese Production, Consumption, and Price Support Policies on World Grain Price Volatility and Food Security

Mario J. Miranda Joseph W. Glauber Randall Romero-Aguilar

## **Objectives**

Explore how global commodity price volatility and food security will be a ected by changes in Chinese commodity trade and price support policies and trends in Chinese agricultural production and consumption.

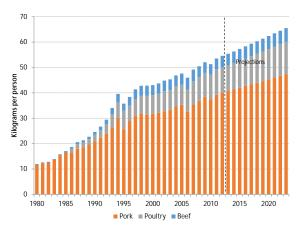


## Background

- World Food Price Crisis in 2007-8 caught many unprepared
- Price of wheat reached a peak of \$440/ton in March 2008
- Price of corn reached \$287/ton in June 2008
- FAO estimates chronically hungry rose by 75 million in 2007

- China, however, maintained relatively stable domestic prices
- Historically, China has been self-su cient in grains
- Achieved through bu er stocks and trade restrictions
- Stocks proportionately much larger than rest of the world
- Imports and exports a small proportion of China's production

- However, Chinese grain production and consumption have been undergoing major changes in recent years
- Rising living standards, increased urbanization have led to increasing per capita meat consumption
- This has led to increased demand for grains and oilseeds
- China may account for 40% of global trade over coming decade



Source: USDA-ERS China in the Next Decade: Rising Meat Demand and Growing Imports of Feed

Figure: China Per Capita Meat Consumption

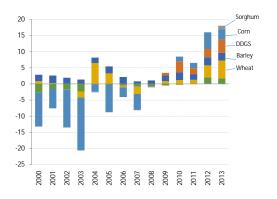


Figure : China's Net Imports of Grains

China and World Grain Price Volatility

Background

- Chinese agricultural support policies have also undergone major changes in recent years
- Starting in 2004, after decades of taxing agricultural production, China began to subsidize agriculture production
- Subsidies reached 9% of value of agricultural output in 2012
- Between 2008-2013, corn-wheat price supports rose 60-70%
- Increases have not kept pace with rising production costs
- Placed pressure to raise price supports further

Background

Chinese

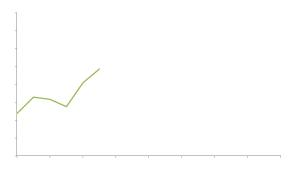


Figure : China Corn Prices and Price Supports

### China - Questions of Interest

- What will be in impact of
  - Chinese rising demand for grain
  - Chinese price support programs
  - Chinese global market integration

#### on

- Chinese imports and exports
- Variability of world prices
- Is China's bu er stock policy sustainable?
- If not, what happens in the long run?

#### World Grain Market Model

- At OSU, developing a 4-region, 2-commodity stochastic spatial-temporal equilibrium model of world grain markets
- Used to explore impact of trade and price support policies on global trade and price stability
- Model lacks closed-form solution, solved using Chebychev polynomial projection methods
- Experimenting with incomplete polynomial bases, Lobatto nodal structures, ergodic set methods

- Work presented today based on subset of larger model
- Two regions: China and Rest of World (ROW)
- Spatial equilibrium enforced through trade
- Competitive storage in ROW enforces intertemporal world price equilibrium
- Government storage in China undertaken by bu er stock authority at xed support price
- Planned production responds to price expectations

## Simulation Experiment Design

- Factorial design
- Autarky versus free trade
- Limited and unlimited bu er stock capacity
- No, low, high price supports in China
- Current and 20% increase in demand in China

## Main Findings

- A 20% increase in China's demand for corn will
  - divert 2.7% of ROW corn production to China
  - -1

## Grain Price Support - Baseline Demand

Consider corn price support 6% above historical market average, baseline demand



### **Extensions for Future Work**

- Explicitly model USA in addition to China and ROW
- Allow for distinct release price
- Account for private storage in China
- Model USA policy interventions more fully
- Explore trade restrictions more fully
- Model multiple commodities